# INTERNATIONAL STANDARD

ISO 1483

Second edition 2011-08-01

# Slotted raised countersunk (oval) head tapping screws

Vis à tôle à tête fraisée bombée fendue



Reference number ISO 1483:2011(E)

ISO 1483:2011(E)



#### **COPYRIGHT PROTECTED DOCUMENT**

#### © ISO 2011

All rights reserved. Unless otherwise specified, no part of this publication may be reproduced or utilized in any form or by any means, electronic or mechanical, including photocopying and microfilm, without permission in writing from either ISO at the address below or ISO's member body in the country of the requester.

ISO copyright office Case postale 56 • CH-1211 Geneva 20 Tel. + 41 22 749 01 11 Fax + 41 22 749 09 47 E-mail copyright@iso.org Web www.iso.org

Published in Switzerland

#### **Foreword**

ISO (the International Organization for Standardization) is a worldwide federation of national standards bodies (ISO member bodies). The work of preparing International Standards is normally carried out through ISO technical committees. Each member body interested in a subject for which a technical committee has been established has the right to be represented on that committee. International organizations, governmental and non-governmental, in liaison with ISO, also take part in the work. ISO collaborates closely with the International Electrotechnical Commission (IEC) on all matters of electrotechnical standardization.

International Standards are drafted in accordance with the rules given in the ISO/IEC Directives, Part 2.

The main task of technical committees is to prepare International Standards. Draft International Standards adopted by the technical committees are circulated to the member bodies for voting. Publication as an International Standard requires approval by at least 75 % of the member bodies casting a vote.

Attention is drawn to the possibility that some of the elements of this document may be the subject of patent rights. ISO shall not be held responsible for identifying any or all such patent rights.

ISO 1483 was prepared by Technical Committee ISO/TC 2, Fasteners, Subcommittee SC 13, Fasteners with non-metric thread.

This second edition cancels and replaces the first edition (ISO 1483:1983), which has been technically revised.

# Slotted raised countersunk (oval) head tapping screws

#### 1 Scope

This International Standard specifies the characteristics of slotted raised countersunk (oval) head tapping screws with thread sizes from ST 2,2 to ST 9,5 inclusive.

#### 2 Normative references

The following referenced documents are indispensable for the application of this document. For dated references, only the edition cited applies. For undated references, the latest edition of the referenced document (including any amendments) applies.

ISO 225, Fasteners — Bolts, screws, studs and nuts — Symbols and descriptions of dimensions

ISO 1478, Tapping screws thread

ISO 2702, Heat-treated steel tapping screws — Mechanical properties

ISO 3269, Fasteners — Acceptance inspection

ISO 3506-4, Mechanical properties of corrosion-resistant stainless steel fasteners — Part 4: Tapping screws

ISO 4042, Fasteners — Electroplated coatings

ISO 4759-1, Tolerances for fasteners — Part 1: Bolts, screws, studs and nuts — Product grades A, B and C

ISO 7721, Countersunk head screws — Head configuration and gauging

ISO 8992, Fasteners — General requirements for bolts, screws, studs and nuts

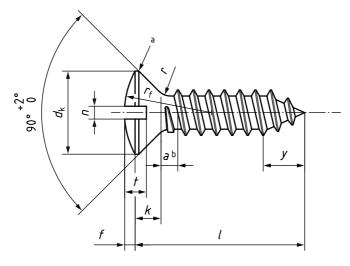
ISO 10683, Fasteners — Non-electrolytically applied zinc flake coatings

ISO 16048, Passivation of corrosion-resistant stainless-steel fasteners

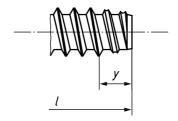
# **Dimensions**

See Figure 1 and Table 1.

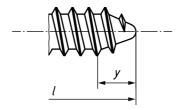
Symbols and descriptions of dimensions are specified in ISO 225.



a) Type C



b) Type F



c) Type R

- Edge rounded or flat.
- b Dimension a shall be measured at the core diameter of the first full thread.

Figure 1 — Slotted raised countersunk (oval) head tapping screw

Table 1 — Dimensions

Dimensions in millimetres

Thread size				ST 2,2	ST 2,9	ST 3,5	ST 4,2	ST 4,8	ST 5,5	ST 6,3	ST 8	ST 9,5	
$P^{a}$					0,8	1,1	1,3	1,4	1,6	1,8	1,8	2,1	2,1
а				max.	0,8	1,1	1,3	1,4	1,6	1,8	1,8	2,1	2,1
	Theoreticalb		max.	4,4	6,3	8,2	9,4	10,4	11,5	12,6	17,3	20,0	
$d_{k}$		Actua	Actual —		3,8	5,5	7,3	8,4	9,3	10,3	11,3	15,8	18,3
		Actua		min.	3,5	5,2	6,9	8,0	8,9	9,9	10,9	15,4	17,8
f	f ≈				0,5	0,7	0,8	1,0	1,2	1,3	1,4	2,0	2,3
k max.				1,10	1,70	2,35	2,60	2,80	3,00	3,15	4,65	5,25	
				nom.	0,5	0,8	1	1,2	1,2	1,6	1,6	2	2,5
n			max.	0,70	1,00	1,20	1,51	1,51	1,91	1,91	2,31	2,81	
				min.	0,56	0,86	1,06	1,26	1,26	1,66	1,66	2,06	2,56
r max.				0,8	1,2	1,4	1,6	2,0	2,2	2,4	3,2	4,0	
r <sub>f</sub> ≈			4,0	6,0	8,5	9,5	9,5	11,0	12,0	16,5	19,5		
t				max.	1,00	1,45	1,70	1,90	2,40	2,60	2,80	3,70	4,40
ι				min.	0,8	1,2	1,4	1,6	2,0	2,2	2,4	3,2	3,8
			-	Type C	2,0	2,6	3,2	3,7	4,3	5,0	6,0	7,5	8,0
y ref.				Type F	1,6	2,1	2,5	2,8	3,2	3,6	3,6	4,2	4,2
				Type R	_	_	2,7	3,2	3,6	4,3	5,0	6,3	
lc													
	Type C Ty		pe F										
	Type R												
nom.	min.	max.	min.	max.									
4,5	3,7	5,3	3,7	4,5		_		_	_	_		_	_
6,5	5,7	7,3	5,7	6,5			_	_	_	_	_	_	_
9,5	8,7	10,3	8,7	9,5						_		_	_
13	12,2	13,8	12,2	13,0		Rai	nge						_
16	15,2	16,8	15,2	16,0				of					
19	18,2	19,8	18,2	19,0					prefe	erred			
22	21,2	22,8	20,7	22,0							leng	ıths	
25	24,2	25,8	23,7	25,0									
32	30,7	33,3	30,7	32,0									
38	36,7	39,3	36,7	38,0									
45	43,7	46,3	43,5	45,0									
50	48,7	51,3	48,5	50,0									
					1				·	1			1

a P = pitch of the thread.

b In accordance with ISO 7721.

<sup>&</sup>lt;sup>c</sup> Sizes with lengths marked with a dash (—) cannot be manufactured.

### 4 Specifications and reference International Standards

See Table 2.

Table 2 — Specifications and reference International Standards

Material		Steel, in accordance with ISO 2702	Stainless steel				
General require	ements	ISO 8992					
Thread		ISO 1478					
Mechanical property	Steel grade/ hardness class	_	A2-20H, A4-20H, A5-20H				
property	International Standard	ISO 2702	ISO 3506-4				
Tolerances	Product grade	A					
Tolerances	International Standard	ISO 4759-1					
		As processed					
		Requirements for electroplating are specified in ISO 4042.	Requirements for passivation are specified in ISO 16048.				
Finish — Coati	ng	Requirements for non- electrolytically applied zinc flake coatings are specified in ISO 10683.					
		Additional requirements or other finishes or coatings shall be agreed between the supplier and the purchaser.					
Acceptability		Acceptance inspection is specified in ISO 3269.					

## 5 Designation

EXAMPLE 1 A slotted raised countersunk (oval) head tapping screw with thread size ST 3,5, nominal length l = 16 mm made of steel (St) in accordance with ISO 2702 and rounded end (Type R) is designated as follows:

Tapping screw ISO 1483 - ST 3,5 × 16 - St - R

EXAMPLE 2 A slotted raised countersunk (oval) head tapping screw with thread size ST 3,5, nominal length l = 16 mm made of stainless steel (A4-20H) in accordance with ISO 3506-4 and rounded end (Type R) is designated as follows:

Tapping screw ISO 1483 - ST 3,5 × 16 - A4-20H - R

ISO 1483:2011(E)

ICS 21.060.10

Price based on 4 pages